DANGER

Danger of electrical shock, burns or death. Always remove all power sources before attempting any repair, service or diagnostic work. Power can be present from shore power, generator, inverter or battery. All power sources must be disabled and secured before performing any service.

CAUTION

If you lack the skills, tools or equipment to perform diagnostic or repair work leave such work to an authorized Winnebago Industries dealer or other qualified shop.

Copyright © 2005 Winnebago Industries, Inc.

DWG NO.	APPROVAL	PANEL (SHT 2&3)	DUCT OUTLET	CONNECTOR DETAIL	VENT DOOR	T	U	CABLE
100258-01	US	DETAIL A	YES	M,R	MANUAL	35	510	---
100258-02	CSA	DETAIL A	YES	M,R	MANUAL	35	510	---
100258-03	US	DETAIL B	YES	M,R	MANUAL	35	510	---
100258-04	US	DETAIL C	YES	K,L,M	LEVER	35	510	484
100258-05	CSA	DETAIL C	YES	K,L,M	LEVER	35	510	484
100258-06	US	DETAIL D	NO	K,L,M	NO	--	510	--- (5)
100258-07	CSA	DETAIL D	NO	K,L,M	NO	--	510	--- (5)
100258-08	US	DETAIL E	YES	M,N	ELECT	0	510	---
100258-09	CSA	DETAIL E	YES	M,N	ELECT	0	510	---
100258-10	KIT-HOUR METER AND SWITCH			P	------	35	510	---
100258-11	US	DETAIL F	YES	M,S	ELECT	0	510	---
100258-12	US	DETAIL G	YES	M,S	LEVER	35	510	484
100258-13	CSA	DETAIL G	YES	M,S	LEVER	35	510	484
100258-14	US	DETAIL F	NO	M,S	NO	--	510	--- (5)
100258-15	CSA	DETAIL F	NO	M,S	NO	--	510	--- (5)
100258-16	US	DETAIL A	YES	M,R	MANUAL	35	558	---
100258-17	CSA	DETAIL A	YES	M,R	MANUAL	35	558	---
100258-18	US	DETAIL B	YES	M,R	MANUAL	35	558	---
100258-19	US	DETAIL E	YES	M,N	ELECT	0	558	---
100258-20	CSA	DETAIL E	YES	M,N	ELECT	0	558	---
100258-21	US	DETAIL F	YES	M,S	ELECT	0	558	---
100258-22	US	DETAIL G	YES	M,S	LEVER	35	558	484
100258-23	CSA	DETAIL G	YES	M,S	LEVER	35	558	484
100258-24	CSA	DETAIL F	YES	M,S	ELECT	0	558	---
100258-25	US	DETAIL F	NO	M,S	NO	--	558	--- (5)
100258-26	CSA	DETAIL F	NO	M,S	NO	--	558	--- (5)
100258-27	US	DETAIL H	YES	M,S	ELECT	0	558	---
100258-28	CSA	DETAIL H	YES	M,S	ELECT	0	558	---
100258-29	US	DETAIL H	NO	M,S	NO	--	558	--- (5)
100258-30	CSA	DETAIL H	NO	M,S	NO	--	558	--- (5)
100258-31	US	DETAIL A	NO	M,R	NO	--	558	--- (5)
100258-32	CSA	DETAIL A	NO	M,R	NO	--	558	--- (5)
100258-33	US	DETAIL B	NO	M,R	NO	--	558	--- (5)
100258-34	US	DETAIL J	YES	M,S	ELECT	0	558	---
100258-35	CSA	DETAIL J	YES	M,S	ELECT	0	558	---
100258-36	US	DETAIL T	YES	M,R	MANUAL	35	558	---
100258-37	CSA	DETAIL T	YES	M,R	MANUAL	35	558	---
100258-38	US	DETAIL J	NO	M,S	NO	--	558	---
100258-39	CSA	DETAIL J	NO	M,S	NO	--	558	---
100258-40	US	DETAIL G	YES	M,S	LEVER	35	558	584
100258-41	CSA	DETAIL G	YES	M,S	LEVER	35	558	584

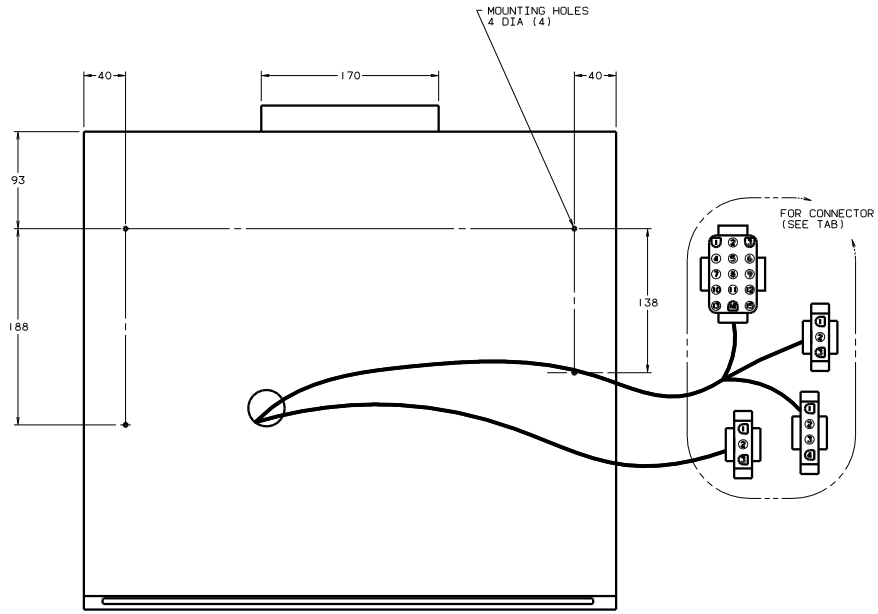

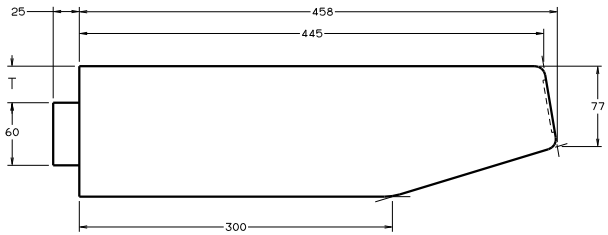

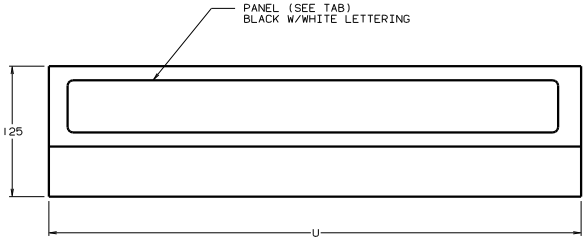

NOTES:

1. SUGGESTED VENDOR: VENTLINE.
2. FOR VENT-HOOD SEE 92698-01-CHT.
3. VENDOR TO CERTIFY COMPLIANCE WITH NFPA 501C,1987,2-6.3.4.
4. VENTS NEED TO BE APPROVED BY A LISTED COMPANY.
5. TO INCLUDE CHARCOAL FILTER.

SEE CHART
FOR COLOR VARIATIONS
OF THIS PART

WINNEBAGO 90 MOTORHOMES

DRTR
CHKR
P E
M E
DSNR

UNSPECIFIED TOLERANCES ARE:
WHOLE DIM (X) ± 2
ONE-PLACE (X.X) ±
TWO-PLACE (X.XX) ±
ANGLE ±
THIRD ANGLE PROJECTION

MATERIAL:

LAYOUT NO. -------
TITLE: HOOD-RANGE
DIA Ø | SCALE: NONE | DO NOT SCALE DRAWING | SIZE I | DWG NO 100258
ALL DIMENSIONS ARE IN MILLIMETERS | SHEET 1 OF 3

REV	DATE	DRTR	ADM	DWG NO 100258

REV	ZONE	REVISION RECORD	DATE	DRTR-ORIG

Copyright 2005 Winnebago Industries, Inc.

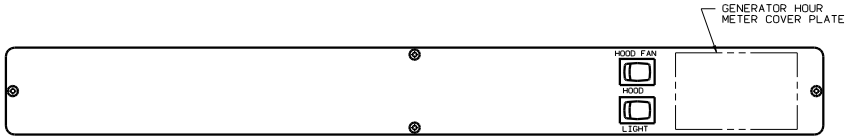

DETAIL A

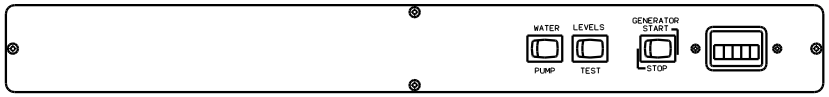

DETAIL B

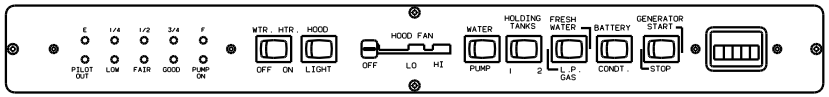

DETAIL C

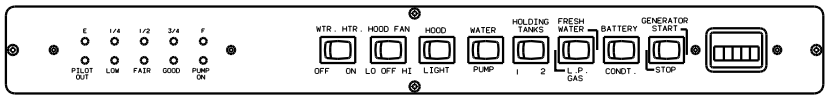

DETAIL D

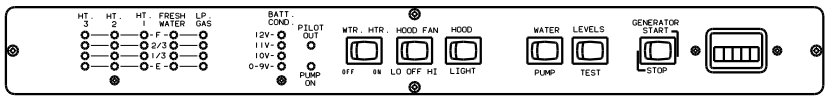

DETAIL E

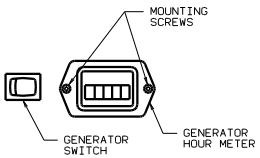

DETAIL P
(KIT-HOUR METER & SWITCH)

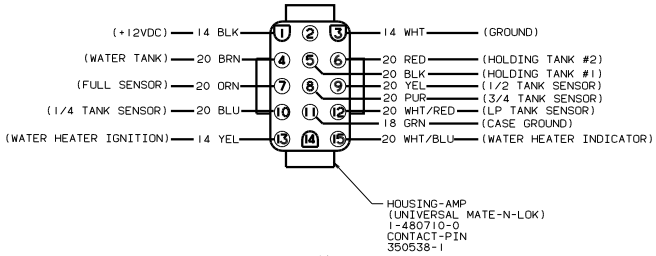

DETAIL K

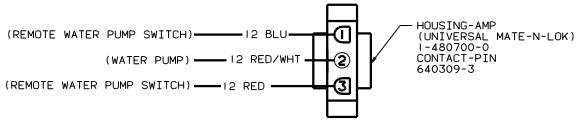

DETAIL L

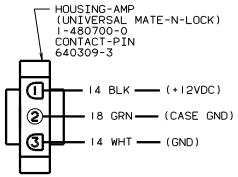

DETAIL R

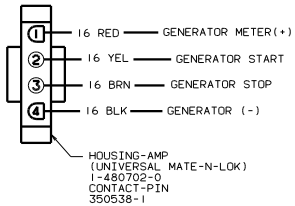

DETAIL M

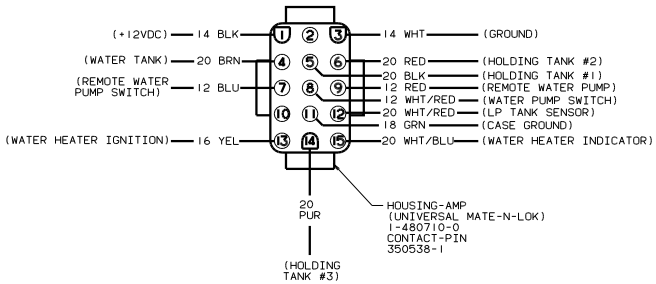

DETAIL N

TITLE: HOOD-RANGE
DO NOT SCALE DRAWING
SHEET 2 OF 3
SIZE I
DWG NO 100258

Copyright 2005 Winnebago Industries, Inc.

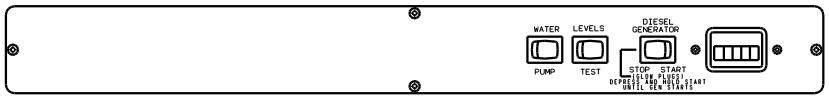

DETAIL T

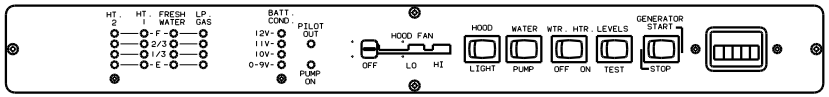

DETAIL G

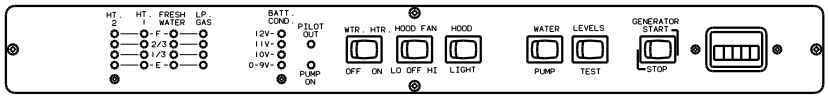

DETAIL F

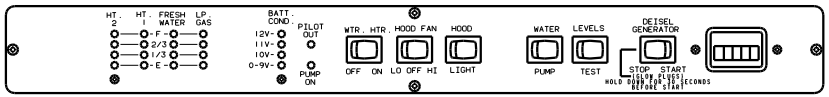

DETAIL H

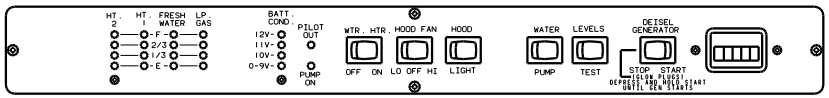

DETAIL J

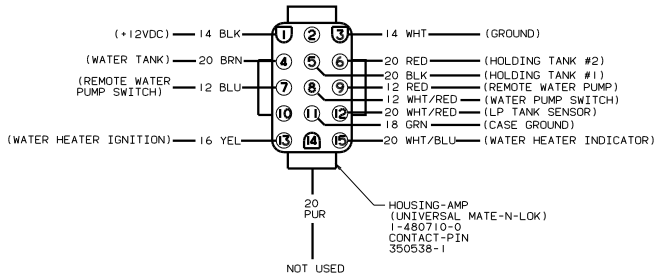

DETAIL S

TITLE: HOOD-RANGE

DO NOT SCALE DRAWING | SHEET 3 OF 3 | SIZE I | DWG NO 100258

Copyright 2005 Winnebago Industries, Inc.